


## **BIALON PC 04**

3-phase coupler for transmission on LONWORKS® Power Line networks



- Couples the payload signal into the 230V power network
- Increases capacitive coupling between the phases
- Reduces the signal attenuation in case of transmission over multiple phases
- The payload signal can be coupled and decoupled for zero-power transmission.
- Potential isolation between input and output
- Easy installation on a top-hat rail

The BIALON PC 04 phase coupler is a critical infrastructure component for safe data transmission on LONWORKS® **Power Line** networks.

The phase coupler helps to improve capacitive coupling between the phases of the AC network. It helps to establish a communication link across all three phases. Its use is necessary when the transmission between the phases is not sufficient for communication due to cable routing. Additionally, the phase coupler is used to communicate across residual current circuit breakers, meter circuits or transformer stations.

It is installed on a DIN top-hat rail in the distribution box.

## Order details

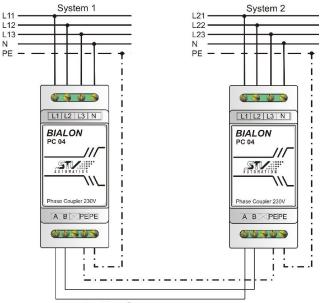
Description	Order number
BIALON phase coupler PC 04	095022

STV Automation	Phone: +49 (0) 5207/9131-0	
A Division of STV Electronic GmbH	Fax: +49 (0) 5207/9131-18	
Hellweg 203-205	Email: info@stv-automation.de	
D-33758 Schloss Holte, Germany	Website: www.stv-automation.de	

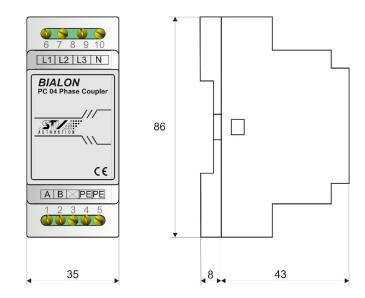
## **Typical applications:**

In addition to coupling the phases in a three phase system or two separate power circuits via an "unpowered" wire-pair connection, the PC 04 phase coupler can also be used to couple a **Power Line** signal from a PC slot card, a **Power Line** router or a USB adapter without their own internal phase coupler.

In contrast to the PC 02 singlephase coupler, the PC 04 phase coupler couples the **Power Line** signal into all three phases of a 3phase current system.



LONWORKS<sup>®</sup>-"unpowered PowerLine"



## **Technical data**

Voltage phase/nil	max. 230 V ±10%
Rated frequency	50 Hz
Connection phase	Terminals max. 2.5 mm <sup>2</sup>
Neutral cable connection	Terminals max. 2.5 mm <sup>2</sup>
LON <sup>®</sup> connection	Terminals max. 2.5 mm <sup>2</sup>
Operating temperature	0 55 °C
Relative humidity	0 90 % (not condensing)
Housing	as per EN 50022 for installation on DIN support rails, 2 separation units
Degree of protection	IP 20 as per DIN EN 60529
Dimensions (L x W x H)	36 x 90 x 66 mm (2 SU)

Rev. 1

Technical changes reserved

Copyright: reproduction of this document in unaltered form is permitted. Changes to the document are only permitted with the express permission of STV Electronics GmbH